



# Bank Online

How to register for RepublicMobile SR



Republic Bank (Suriname) N.V.

Registration via our RepublicMobile SR App



<https://play.google.com/store/apps/details?id=sric.com.republicprod>



<https://apps.apple.com/app/republicmobile-sr/id6502415341>

2:21 DIGICEL 57%

Republic Bank Welcome

Home News Find Us Benefits

Username

Password

Remember Username

Sign in

Reset Password

Register new User for RepublicOnline: [Personal](#)

### Step 1:

#### Registration

To register as a New User for RepublicOnline, select **“Personal”**.



### Step 2:

#### Terms and Conditions

Read and accept the terms and Conditions.

Select **“Continue”** when complete.

< Home Terms and Conditions

In the event any one or more of the provisions of this Agreement is for any reason held to be invalid, illegal or unenforceable, the remaining provisions will remain valid and enforceable. The Customer agrees that notices or correspondence from the Customer to the Republic Bank, must be in writing and sent to the Customer's home branch address.

20. No Waiver  
The customer understands and agrees that no delay or failure on Republic Bank's part to exercise any right, remedy, power or privilege available under the Agreement will affect or preclude Republic Bank's future exercise of that right, remedy, power or privilege.

21. Joint and Several Liability  
Where the Electronic Banking Services are linked to a joint account, all joint account holders are jointly and severally liable under the provisions of this Agreement.

22. Jurisdiction  
This Agreement is governed by the laws of the jurisdiction in which the Customer's Account with Republic Bank is located.

I Accept the Terms and Conditions

2:21 57%

< Terms and Conditions Complete the Information

Identification Type

Identification Number

First Name

Last Name

Date of Birth

Email

Phone Number

Mobile Number [?]

Create Username

Account Type

### Step 3:

#### Complete the Information

To complete this process, you'll need to input some personal information, i.e. your name, date of birth, ID type (passport, national ID, driver's permit), email and phone number. You'll also be able to set your own username.

You'll be required to input some banking information, i.e. the account type (deposit account or credit card), your deposit account number or credit card number, PIN (the PIN that is associated with the deposit account for your debit card or credit card) and customer ID.

Upon completion, select **"Continue"**.

### Step 4:

#### Registration Complete

A temporary password has been generated and sent to the email address you provided during registration.

Select **"Finish"**.



A temporary password has been generated and sent to the email address you provided during registration.

Identification Type

National ID

Identification Number

1234567891

First Name

Jane

Last Name

Smith

# The first time you log in

12:14 59%

Republic Bank Welcome

Home News Find Us Benefits

Republic1

.....

Remember Username

Sign in

Reset Password

Register new User for RepublicOnline: Personal

## Step 1:

After registering, login with your username and the temporary password sent to your email. Follow the instructions you'll be given to change that temporary password.



12:18 58%

Security Information

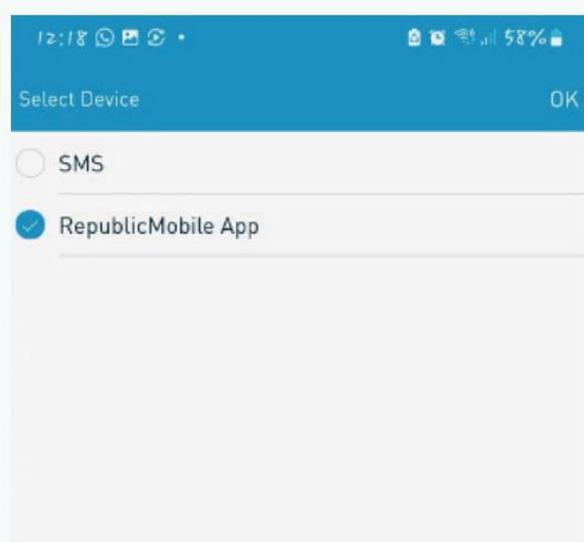
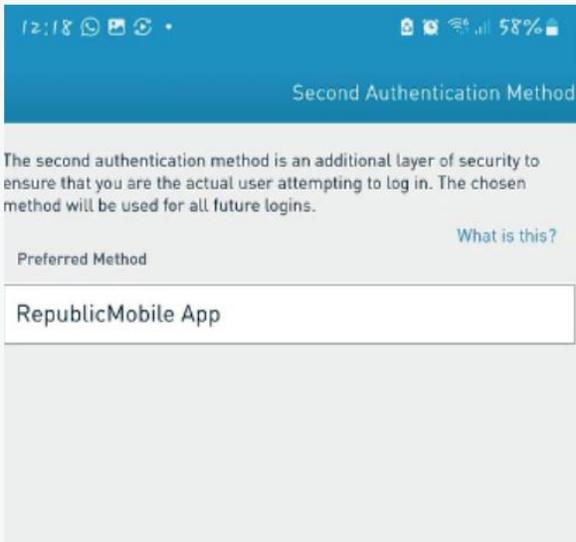
Complete Security Information

What is my favourite colour?

Blue

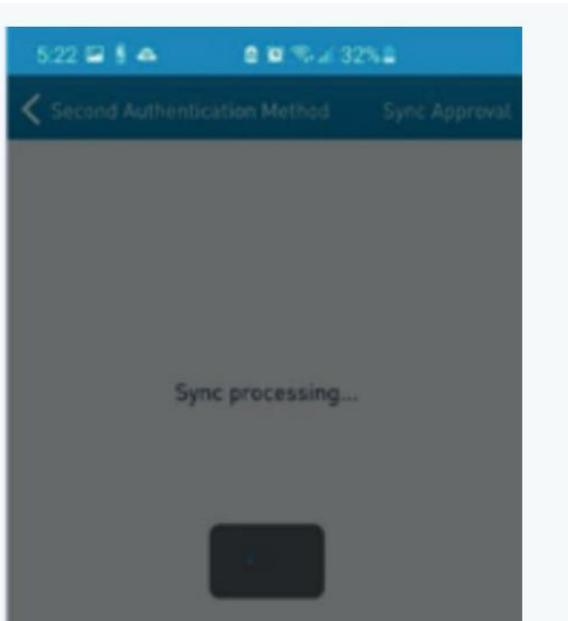
## Step 2:

Create your secret question and answer



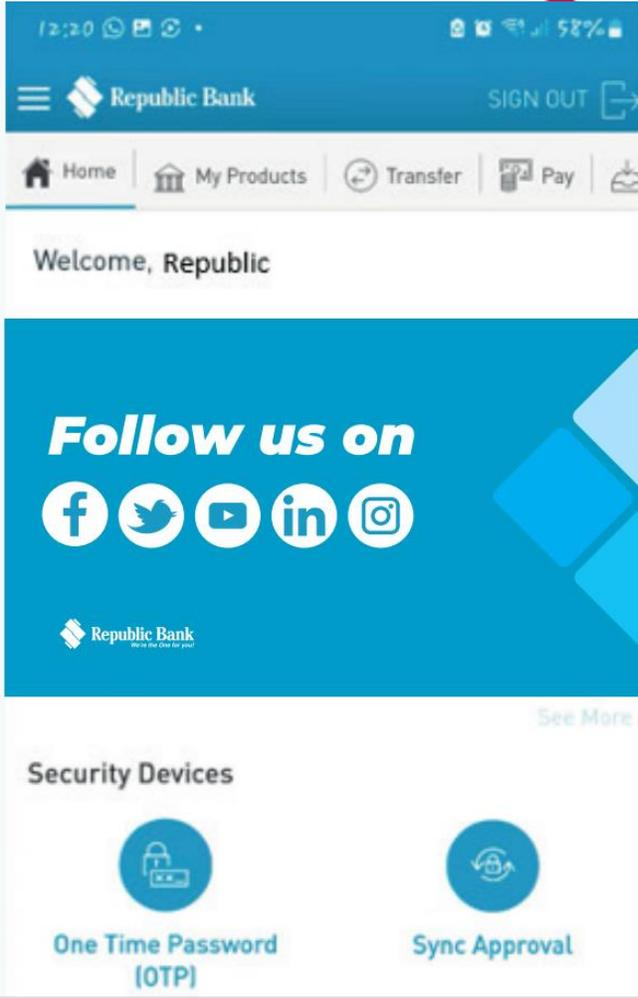
**Step 3:**

Select your two-factor authentication method.

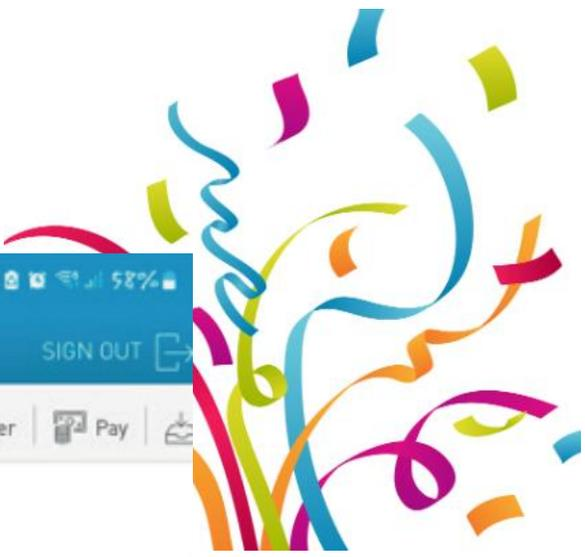



**Step 4:**

Processing



You're now signed in to the RepublicMobile SR App!





**Republic Bank**

*We're the One for you!*